


# Sportschützenclub Wien

1030 Wien, Rundweg- Baumgasse 58 Website: <u>www.s-c-w.net</u>

# Invitation



# International SCW Trophy

(formerly Helmut Schwaiger Trophy)

Level III sanctioned



# Sportschützenclub Wien

#### **International SCW Trophy**



Date: Pre - Match 27.3.2009

Main – Match 28.-29.3.2009

Time: Friday 1:00 PM

Saturday 8.00 AM Sunday 8.00 AM

Place: SCW, 1030 Wien, Baumgasse 58, Rundweg

GPS.: N 48.19176, E 16.40521 1

Tel. +43 1 798 4 798 only during Matchdays

**Entry Fee:** € 90,00

Bank account: IBAN AT061400004010873717

**BIC BAWAATWW** 

Match: Level 3

max 350 shooters

16 stages / min 256 rounds

Rules/scoring: as current IPSC rules

Divisions: Open

Standard Modified Production Revolver

Classes: Overall

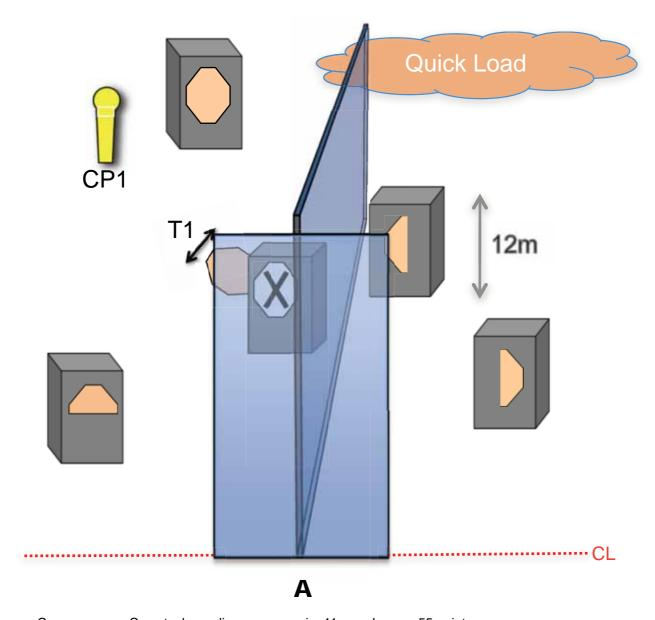
Ladies

Seniors (50+)

Super Seniors (60+)

Match Design: Altmann Markus, Kneringer Mario, Leutgeb Ralph, Ilc Helmut

We would be pleased to meet you at the range!




Course: Comstock, medium course, min. 11 rounds, max 55 points

5 paper targets, 1 CP, some No-Shoot targets

Start Pos.: Standing at A, facing downrange, hands relaxed at sides, gun empty and holstered.

After audible start signal shoot at all targets in any order. Steel must fall to count. CP1 activates swinger T1 which will remain partly visible. Last shot stops the time.





# MARIO KNERINGER Oberflächentechnik

Hochglanz verchromen / technisch verchromen / matt verchromen (oder ohne Sandstrahlen)

**Vernickeln** / matt vernickeln (mit oder ohne Sandstrahlen)

Verkupfern / Vergolden / Versilbern / Verzinnen

Entlacken / alle Schleifarbeiten

Ausricht- und Lötarbeiten von beschädigten Teilen

**ALU** verdichten

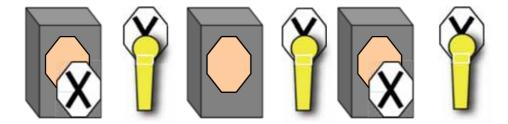


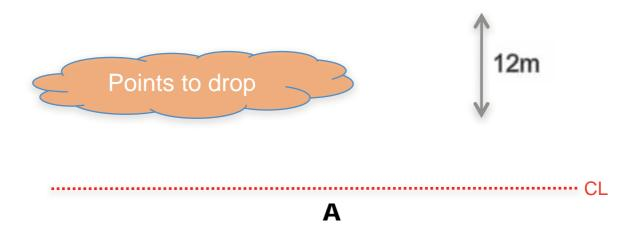
### http://www.glanz-chrom.at

Oberzellergasse 10/26, 1030 Wien

\* Tel. +43 1 / 712 40 07

\* Fax +43 1 / 712 40 07 / 20






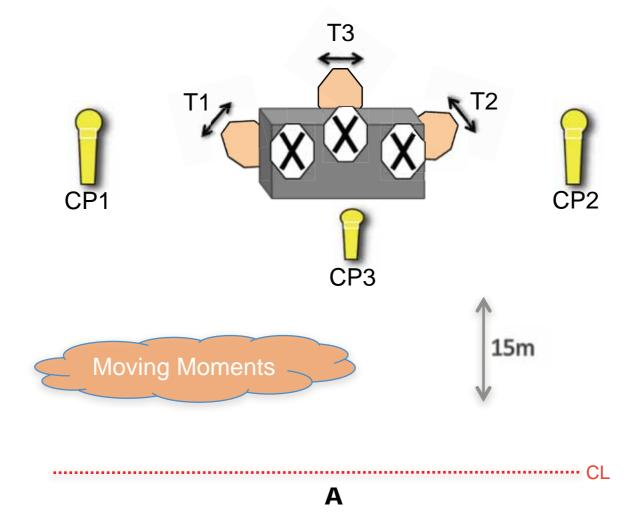
Course: Comstock, short course, min. 9 rounds, max 45 points

3 paper targets, 3 CP, some No-Shoot targets Standing at A, facing downrange, hands relaxed at sides, gun in ready condition and Start Pos.:

holstered.

After audible start signal shoot at all targets in any order from within the demarcated area. Steel must fall to count. Last shot stops the time.





Course: Comstock, short course, min. 9 rounds, max 45 points

3 paper targets, 3 CP, some No-Shoot targets

Start Pos.: Standing at A, facing downrange, hands relaxed at sides, gun in ready condition and

holstered.

After audiable start signal shoot at all targets in any order from within the demarcated area. CP1 activates swinger T1, CP2 activates swinger T2 and CP3 activates swinger T3. All swingers remain partly visible. Steel must fall to count. Last shot stops the time.

| A C | D | M | NS | P | Time |
|-----|---|---|----|---|------|
|-----|---|---|----|---|------|



#### COMPETITION HOLSTER & ACCESSORIES



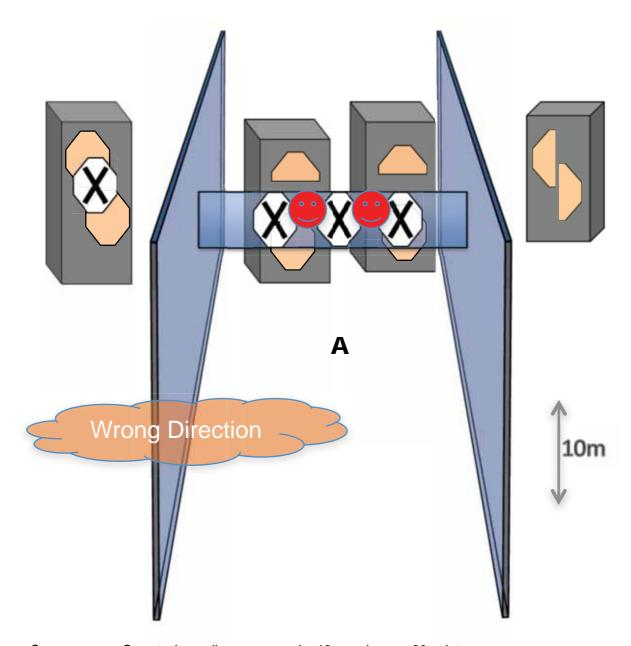
#### CIVILIAN & CONCEALMENT HOLSTER



#### **DUTY & LAW ENFORCEMENT HOLSTER**



SICKINGER HOLSTER GMBH · A-4901 OTTNANG · AUSTRIA Tel. +43-7676-7503 · Fax +43-7676-75034 · e-mail: sickinger-holster@eunet.at · www.sickinger.at



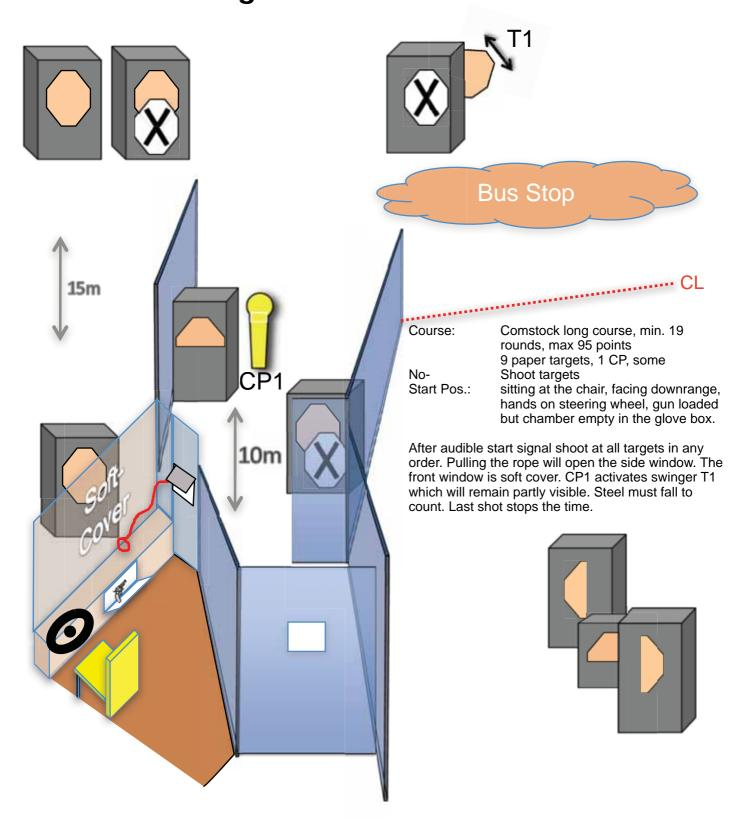
Comstock, medium course, min. 16 rounds, max 80 points 8 paper targets, some No-Shoot targets Course:

Standing at A, facing downrange, hands at the red marks, gun in ready condition and Start Pos.:

holstered.

After audible start signal shoot at all targets in any order. Last shot stops the time.

| Α | С | D | M | NS | P | Time |
|---|---|---|---|----|---|------|
|---|---|---|---|----|---|------|



| Α | С | D | M | NS | P | Time |
|---|---|---|---|----|---|------|
|---|---|---|---|----|---|------|





## Double-Alpha Academy A company dedicated to excellence in the field of competition shooting.



# Double-Alpha Academy contact information

Double-Alpha Academy Waalwijk, The Netherlands

#### Phone:

+31(0)416 660 464

#### Fax:

+31(0)416 392 040

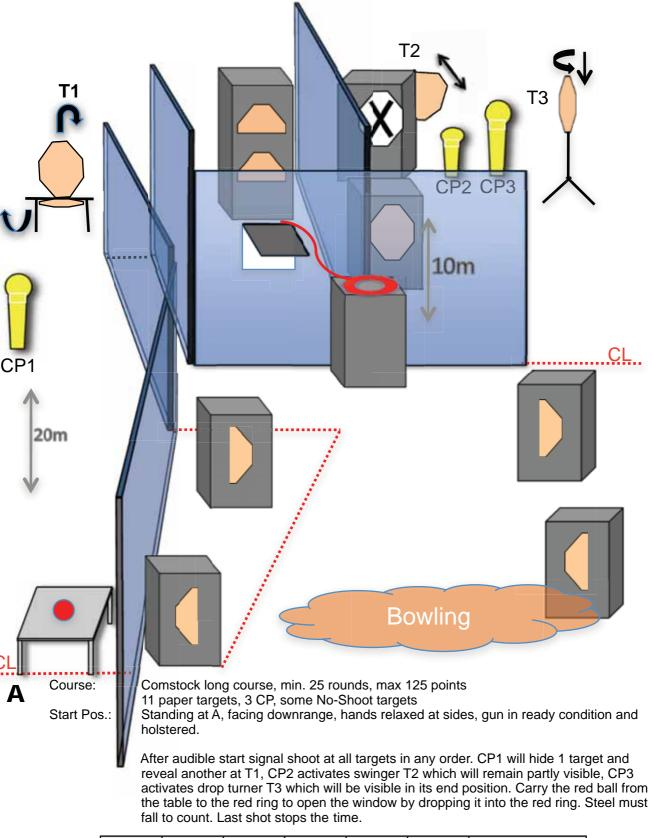
#### Gsm:

+31 (0)652 661 442

#### E-mail:

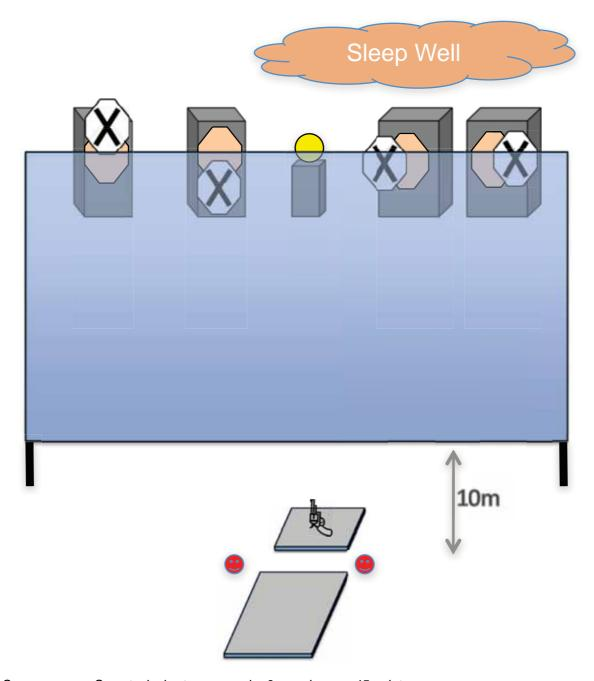
info@doublealpha.biz

# Keller 4 - Stage 6



Time

# Keller 4 - Stage 7



Course: Comstock short course, min. 9 rounds, max 45 points

4 paper targets, 1 CP, some No-Shoot targets
Lying at the bed, facing downrange, hands at the red marks, gun in ready condition at Start Pos.:

the demarcated area.

After audible start signal shoot at all targets in any order from below the barricade.

Steel must fall to count. Last shot stops the time.

| A C | D | M | NS | P | Time |
|-----|---|---|----|---|------|
|-----|---|---|----|---|------|







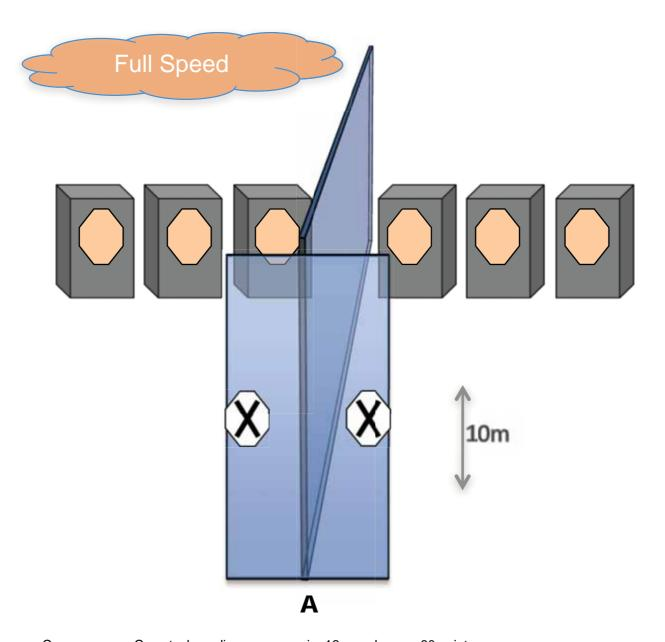


http://www.igbaustria.com/catalog/



IGB Austria - Barrel Technology Inh. Viktor Schranz Gärtnergasse 15, 2251 Ebenthal Tel: +43-2538-87378-0 Fax: +43-2538-87378-20 Email: igbinfo@chello.at

# Keller 5 - Stage 8




Course: Comstock medium course, min. 12 rounds, max 60 points

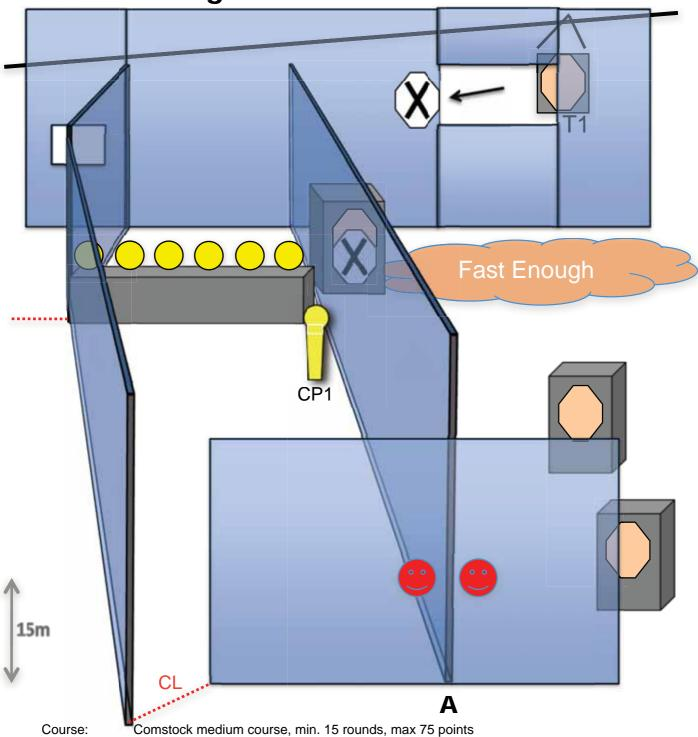
6 paper targets, some No-Shoot targets

Start Pos.: Standing at A, facing downrange, hands relaxed at sides, gun in ready condition and

holstered.

After audible start signal shoot at all targets in any order. Last shot stops the time.






4 paper targets, 6 plates, 1 CP, some No-Shoot targets Start Pos.: Standing at A, facing downrange, hands at the red marks, gun in ready condition and

holstered.

After audible start signal shoot at all targets in any order. CP1 will activate moving target T1 which will remain visible in its end position. Steel must fall to count. Last shot stops the time.






Wir fertigen Teile spanabhebend aus Aluminium, Stahl, Titan, Wolfram, Messing und Kunststoffen. Unser Maschinenpark ist mit modernsten Technologien ausgestattet.

CNC 5 - Achsen Fräsen – CNC Drehen – Drahterrodieren – Schleifen

Wir arbeiten nach Mustern, Zeichnungen (Skizzen) und am liebsten vom 3D Modell.

Auf Wunsch modifizieren wir von Ihnen beigestellte Teile und beraten Sie gerne.






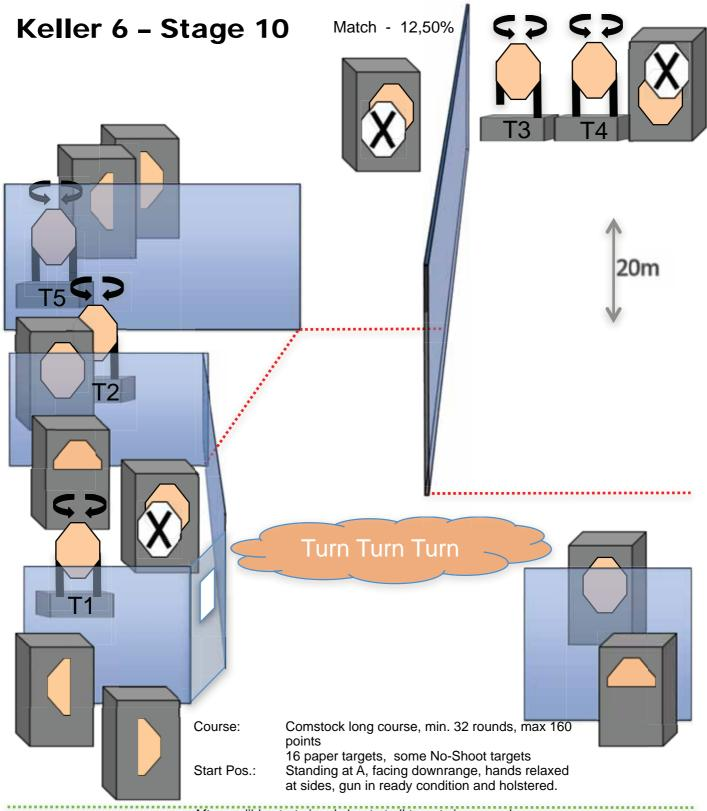




www.schuwiduu.at





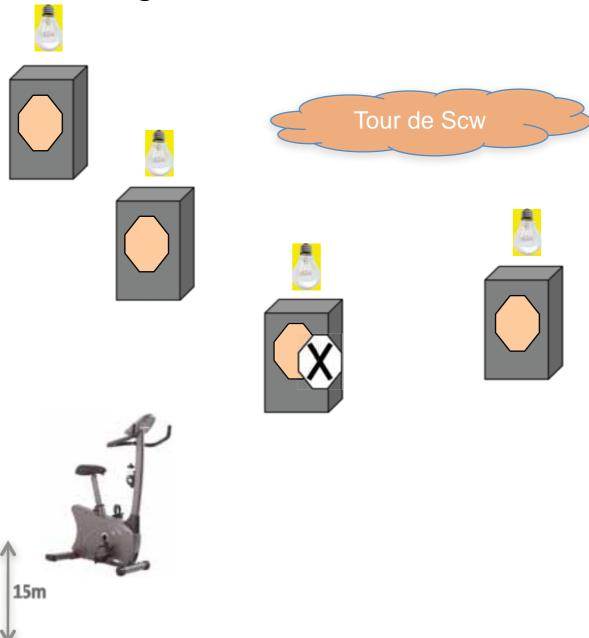


After audible start signal shoot at all targets in any order.

Crossing the green light barrier activates turning targets T1-T5 which will turn until the end. Last shot stops the time.

A

# Keller 6 - Stage 11



Course: Comstock short course, min. 8 rounds, max 40 points

4 paper targets, some No-Shoot targets

Start Pos.: Sitting at the bike, hands on the handles, gun loaded but chamber empty in the basket

in front.

After audible start signal shoot at all targets in any order. As long as you are pedaling the lights above the targets will shine. Last shot stops the time.







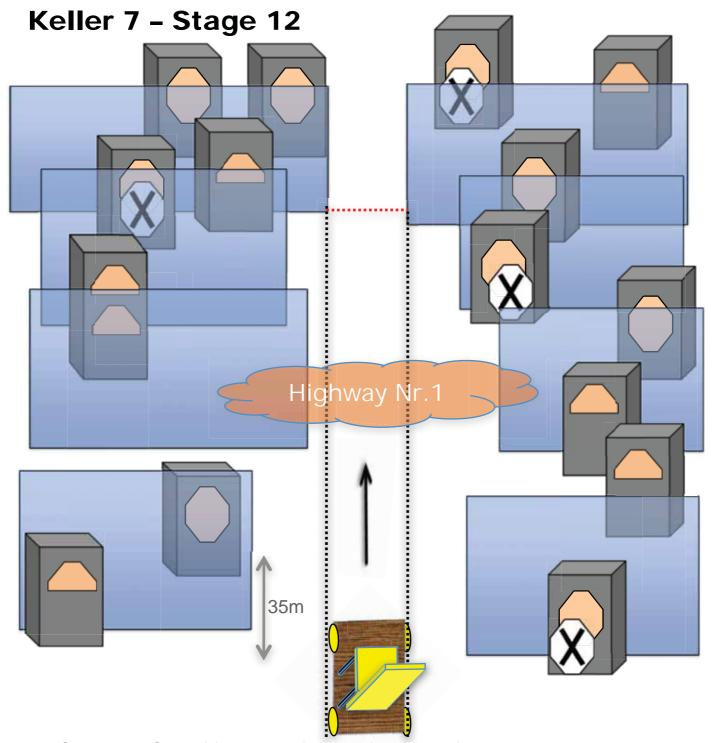
## Spezialist für:

- Sportwaffen
- Selbstverteidigungswaffen
- Jagdwaffen
- Sammlerwaffen

- Gebrauchtwaffen
- Messer
- Munition
- Wiederladen

### Professional Arms WaffenhandelsgesmbH.

Bahngasse 15 2500 Baden Telefon 02252 22380 www.professional-arms.at office@professional-arms.at

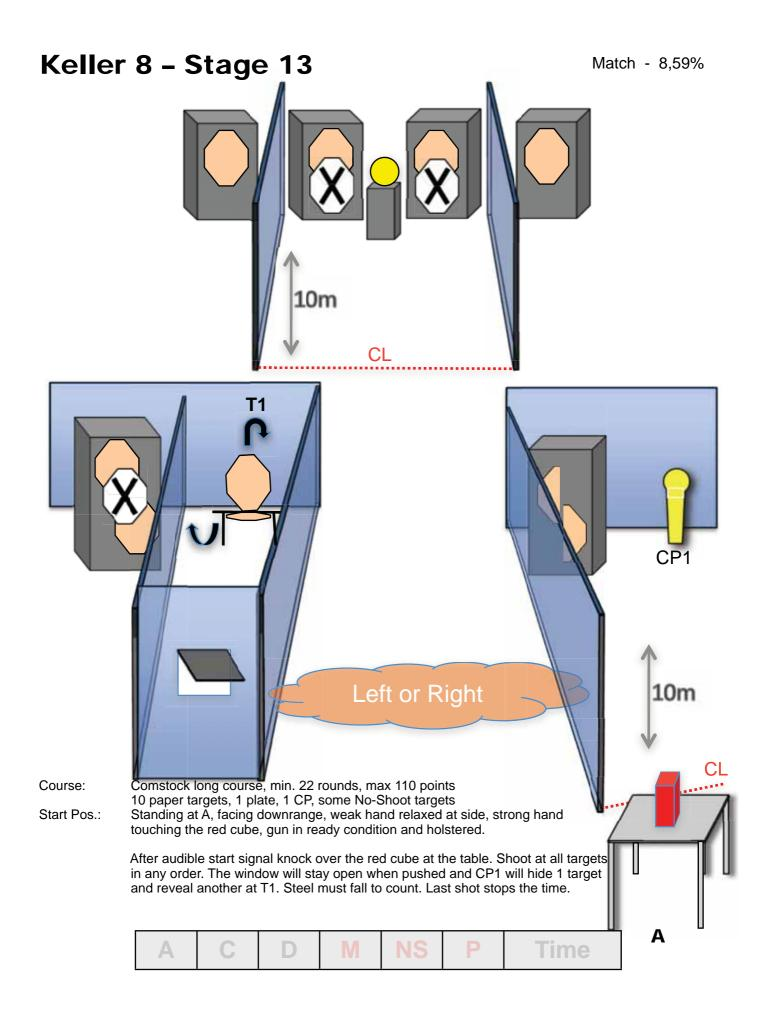


Comstock long course, min. 32 rounds, max 160 points 16 paper targets, some No-Shoot targets Course:

Sitting in the car, feet at the demarcated area, gun loaded but chamber empty in one Start Pos.:

box all other magazines to be used in the other box

After audible start signal accelerate with your feet. Shoot at all targets in any order out of the car. You can make a fullstop or even drive backwards if you want to. You have to stay within the car the whole time. Leaving the car and each shot fired outside the car will result in a procedural penalty. Last shot stops the time.



## **GOOD LUCK TO ALL PARTICIPANTS**

**INTERNATIONAL SCW TROPHY 2009** 



Austria Arms, Benelli, Beretta, CZ, Freedom Arms, Glock, Heckler & Koch, HPS Custom, IGB Austria, Oberland Arms, Brügger & Thomet, Davide Pedersoli, German Sport Guns, Walther

#### **WORLDWIDE EXPORT SERVICE**

- used and new Guns -

#### **AUSTRIA ARMS - Ing. Fritsch Trade GmbH**

Gärtnergasse 15

A-2251 Ebenthal - AUSTRIA

Phone: 0043-664-510 2495

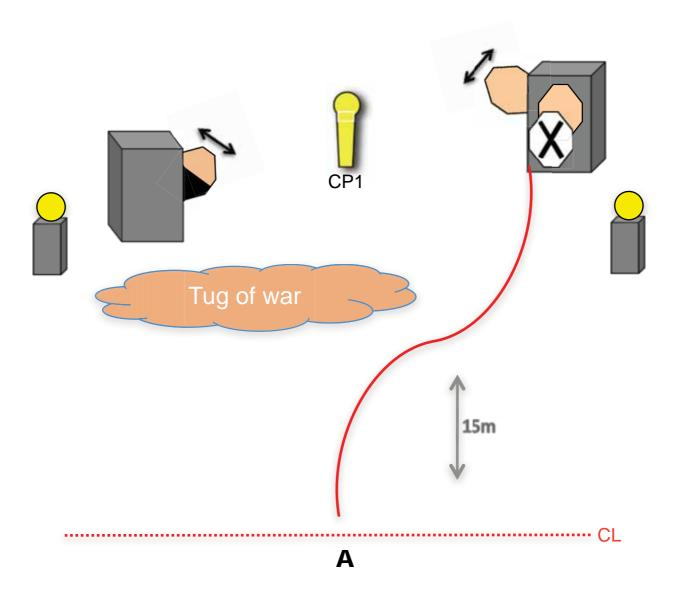
Fax: 0043-2247-51879

www.austriaarms.com

fritsch@austriaarms.com



ARMS



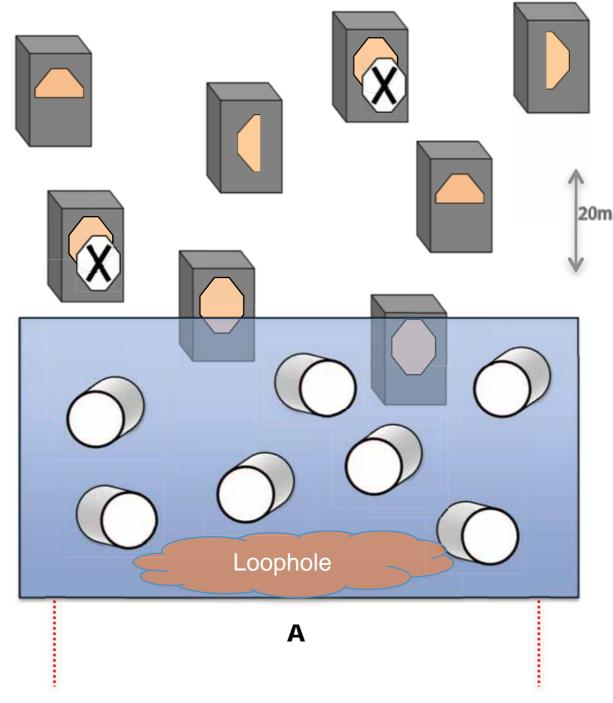
Course: Comstock, short course, min. 9 rounds, max 45 points

3 paper targets, 1 CP, 2 plates, some No-Shoot targets

Start Pos.: Standing at A, facing downrange, strong hand holding the rope, gun in ready condition

and holstered.

After audible start signal activate swinger T2 by pulling the rope. Shoot at all targets in any order from within the demarcated area. CP1 will activate swinger T1. Both swingers will remain partly visible. Steel must fall to count. Last shot stops the time.



Course: Comstock medium course, min. 16 rounds, max 80 points

8 paper targets, some No-Shoot targets

Start Pos.: Standing at A, facing downrange, hands relaxed at sides, gun in ready condition and

holstered.

After audible start signal shoot at all targets in any order through the tubes. Last shot stops the time.

| Α | С | D | M | NS | P | Time |
|---|---|---|---|----|---|------|
|---|---|---|---|----|---|------|



# ON LINE



www.sps-dc.com





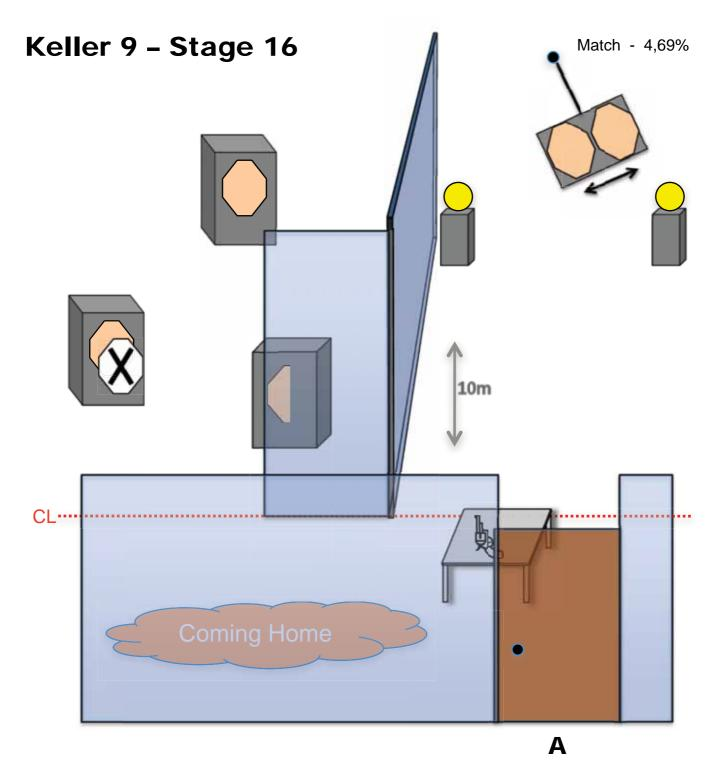






#### Compatible con STI / SVI / Para, 1911 / 2011 Fit STI / SVI / Para, 1911 / 2011





Course: Comstock medium course, min. 12 rounds, max 60 points

5 paper targets, 2 plates, some No-Shoot targets

Start Pos.: Standing at A, facing downrange, hands relaxed at sides, gun loaded but chamber

empty at the table.

After audible start signal shoot at all targets in any order. Opening the door will activate the double swinger which will stay visible. Steel must fall to count. Last shot stops the time.